DJE - Zins & Dividende XP (EUR)

Balanced fund with dividend stocks aiming for low volatility



Fund Facts	
ISIN	LU0553171439
WKN	A1C7ZA
Bloomberg	DJEZDXP LX
Reuters	A1C7ZAX.DX
Asset Class	Fund EUR Moderate Allocation - Global
Minimum Equity	25%
Partial Exemption of Income ¹	15%
Investment Company ²	DJE Investment S.A.
Fund Management	DJE Kapital AG
Type of Share	payout ²
Financial Year	01/01 - 31/12
Launch Date	06/12/2010
Fund Currency	EUR
Fund Size (01/07/2024)	3.89 billion EUR
TER p.a. (29/12/2023) ²	0.84%

This sub-fund/fund promotes ESG features in accordance with Article 8 of the Disclosure Regulation (EU Nr. 2019/2088).³

Ratings & Awards4 (31/05/2024)

Morningstar Rating Overall⁵ ★★★★

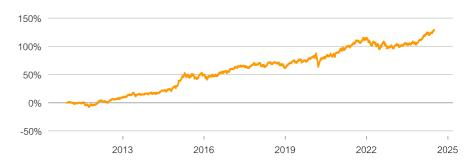
Mountain View Fund Awards 2023

Winner in the category "Mixed Funds Global Balanced"

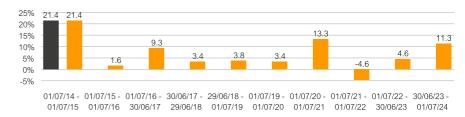
Investment Strategy

DJE - Zins & Dividende is a multi-asset fund managed independently from any benchmark. The fund aims for absolute returns with the help of conservative drawdown management. On the equity side, the fund invests primarily in equities with above-average dividend yields. The investment objective is to invest across asset classes and generate regular income from fixed income instruments, supplemented by capital gains and dividends on the equity side. The selection criteria for companies are recurring dividend payments as well as investor-friendly corporate policies such as stock buybacks. While the focus is on dividend paying stocks, the fund may also invest in companies that do not currently pay a dividend. The fund's flexible investment approach allows it to adapt quickly to changing market conditions. To reduce volatility, at least 50% of the fund is invested in bonds. Equity exposure fluctuates between 25% and 50%. Currency risks can be hedged opportunistically.

Performance in % since inception (06/12/2010)



Rolling Performance over 10 Years in %



Performance in %

	MTD	YTD	1 Yr	3 Yrs	5 Yrs	10 Yrs	SI
Fund	-0.55%	7.61%	11.32%	11.03%	30.15%	88.31%	127.65%
Fund p.a.	-	-	-	3.55%	5.41%	6.53%	6.25%

Source for all performance data: Anevis Solutions GmbH, own illustration. As at: 01/07/2024.

The Funds are actively managed by DJE and, where a benchmark index is indicated, without reference to it. The presented charts and tables concerning performance are based on our own calculations according to the gross performance (BVI) method² and illustrate past development. Past performance is not indicative for future returns. The BVI method takes into account all costs incurred at the fund level (e.g. management fees), the net performance and the issue fee. Additional individual costs may be incurred at the customer level (e.g. custodian fees, commission and other charges). Model calculation (net): an investor wishes to purchase shares for Euro 1,000. With a maximum issue surcharge of 0.00%, he has to spend a one-off amount of Euro 0.00 when making the purchase. In addition, there may be custodian costs that reduce performance. The custodian costs are decided by your bank's price list and service charges

Page 1 | 4 www.dje.de

^{1 |} The fiscal treatment depends on the personal circumstances of the respective client and can be subject of change in the future.

 $^{2\}mid$ see also on (www.dje.de/DE_en/fonds/fondswissen/glossar) 3 \mid see also on (www.dje.de/en-de/company/about-us/Invest-sustainably/)

^{4 |} Awards and many years of experience do not guarantee investment success. Sources on homepage (https://www.dje.de/en-de/company/about-us/awards--ratings/)

^{5 |} see page 4

DJE - Zins & Dividende XP (EUR)

Balanced fund with dividend stocks aiming for low volatility



Asset Allocation in % of Fund Volume

Bonds	50.77%
Stocks	48.50%
Cash	0.73%
	As at: 28/06/2024.

The asset allocation may differ marginally from 100% due to the addition of rounded figures.

Country allocation total portfolio (% NAV)

United States	43.98%
Germany	14.69%
United Kingdom	4.37%
Japan	4.29%
France	3.57%
	As at: 28/06/2024.

Average rating of the bonds in the portfolio: BBB+

As at: 01/07/2024. The figure refers to the bond portfolio including bond derivatives and cash.

Fund Prices per 01/07/2024

Bid	199.51 EUR
Offer	199.51 EUR

Fees1

Initial Charge	0.00%
Management Fee p.a.	0.65%
Custodian Fee p.a	0.06%

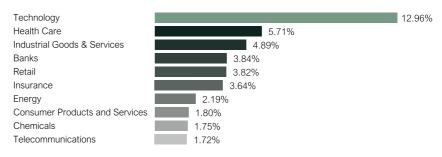
Risk Class (SRI 1-7)1

Low Risk	High Risk



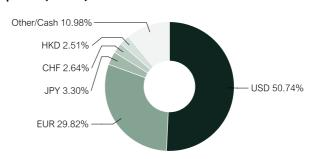
1 | See Key Information Document (PRIIPs KID) under https://www.dje.de/en-de/investment-funds/productdetail/LU0553171439#downloads

Top 10 Equity Sectors in % of Fund Volume



As at: 28/06/2024.

Currency Exposure (% NAV)



Data: Anevis Solutions GmbH, own illustration. As at: 28/06/2024. Note: Cash position is included here because it is not assigned to any country or currency.

Top Ten Holdings in % of Fund Volume

Equity Portfolio		Bond Portfolio	
APPLE INC	1.87%	MCDONALD'S CORP (2.625%)	2.45%
TAIWAN SEMICONDUCTOR MANUFAC	1.73%	US TREASURY (3.50%)	1.95%
ALPHABET INC-CL C	1.53%	NORWEGIAN GOVERNMENT (1.75%)	1.67%
META PLATFORMS INC-CLASS A	1.53%	ANGLO AMERICAN CAPITAL (2.625%)	1.63%
ELI LILLY & CO	1.48%	NESTLE HOLDINGS INC (4.00%)	1.42%
JPMORGAN CHASE & CO	1.41%	FRAPORT AG (1.8750%)	1.37%
VISA INC-CLASS A SHARES	1.35%	NIKE INC (2.40%)	1.37%
LINDE PLC	1.31%	META PLATFORMS INC (3.85%)	1.26%
INDITEX	1.28%	DEUTSCHE LUFTHANSA AG (3.00%)	1.25%
HANNOVER RUECKVERSICHERU-REG	1.26%	US TREASURY (2.625%)	1.21%

As at: 28/06/2024. When buying a fund, one acquires shares in the said fund, which invests in securities such as shares and/or in bonds, but not the securities themselves.

Risk Measures¹

Standard Deviation (2 years)	5.66%	Maximum Drawdown (1 year)	-2.96%
Value at Risk (99% / 20 days)	-3.41%	Sharpe Ratio (2 years)	0.62

As at: 01/07/2024.

Target Group

The Fund is Suitable for Investors

- + with a medium to long-term investment horizon
- + who wish to take advantage of opportunities in both the equity and bond segments
- + who seek flexibility in portfolio design

The Fund is not Suitable for Investors

- with a short-term investment horizon
- who seek safe returns
- who are not prepared to accept increased volatility

Page 2 | 4 www.dje.de

DJE - Zins & Dividende XP (EUR)

Balanced fund with dividend stocks aiming for low volatility



Evaluation by MSCI ESG Research MSCI ESG Rating (AAA-CCC) Α 6.9 ESG Quality Score (0-10) Environmental score (0-10) 6.5 Social score (0-10) 5.1 Governance score (0-10) 5.8 ESG Rating compared to Peer Group 19.35% (100% = best value) Peer Group Mixed Asset EUR Bal - Global (806 Funds) ESG Coverage 88.62% Weighted Average 163.71



ESG Rating What it means

AAA, AA

Carbon Intensity

(tCO2e / \$M sales)

Leader: The companies that the fund invests in show strong and/or improving management of financially relevant environmental, social and governance issues. These companies may be more resilient to disruptions arising from ESG events.

A, BBB, BB **Average:** The fund invests in companies that show average management of ESG issues, or in a mix of companies with both above-average and below-average ESG risk management.

B, CCC Laggard: The fund is exposed to companies that do not demonstrate adequate management of the ESG risks that they face, or show worsening management of these issues. These companies may be more vulnerable to disruptions arising from ESG events.

Not Rated Companies in the fund's portfolio that are not yet rated by MSCI, but these are rated as part of our own analysis.

Source: MSCI ESG Research as at 28/06/2024 Information on the sustainability-relevant aspects of the funds can be found at www.dje.de/en-de/company/about-us/Invest-sustainably/

Investment Approach

The objective of DJE - Zins & Dividende is to generate a steady return – even in volatile markets. On the fixed income side, the fund invests primarily in debt instruments from sovereign issuers and corporates with investment-grade ratings. On the equity side, the fund relies on the established DJE dividend strategy. We believe that dividends can make a strong contribution to performance over time due to the compound interest effect. Time-series analysis shows that only around half of the equity returns are due to capital gains. The other half is attributable to dividends. The fund aims for an above-average dividend yield relative to the broader market. However, the fund may also include stocks that do not currently pay a dividend. The asset allocation is flexible and is adjusted depending on market environment. To reduce volatility, at least 50% of the fund are invested in bonds. Equity exposure fluctuates between 25% and 50%. Currency risks can be hedged opportunistically.

Flexible Asset Allocation



Source: DJE Kapital AG. For illustrative purposes only.

Opportunities

- + The portfolio is continuously adjusted to the changing market environments.
- + Possible share price gains are complemented by interest income from international bonds and dividend distributions.
- The balanced fund aims for a steady positive performance with low volatility in all market environments.
- + Regular returns from interest and dividends can serve as a buffer in the event of stock market slumps.

Risks

- There is a currency risk for euro investors in securities not denominated in euros.
- The value of an investment may rise or fall and investors may not get back the amount invested.
- The income from interest and dividends is not guaranteed.
- Bonds are subject to price risks if interest rates rise, as well as country risks and the creditworthiness and liquidity risks of their issuers.
- Share prices can fluctuate relatively strongly due to market, currency and individual value factors.

Page 3 | 4 www.dje.de

DJE - Zins & Dividende XP (EUR)

Balanced fund with dividend stocks aiming for low volatility



Fund Manager



Dr. Jan Ehrhardt Responsible Since 06/12/2010

Dr Jan Ehrhardt is Deputy CEO of DJE with responsibility for Research & Portfolio Management and Wealth Management. As a fund manager, he is also responsible for DJE's dividend strategies. The business economist graduated with a PhD from the University of Wuerzburg.



Stefan BreintnerResponsible Since 01/07/2019

Stefan Breintner is Head of Research & Portfolio Management and, as an analyst, is responsible for the basic materials, chemicals, energy and construction & materials sectors. Since 2019, he has also been cofund manager of DJE's dividend strategies. The business economist has been with DJE since 2005.

DJE Kapital AG

DJE Kapital AG is part of the DJE Group, can draw on around 50 years of experience in asset management and is today one of the leading bank-independent financial service providers in German-speaking Europe. Our investment strategy, both in equities and bonds, is based on the FMM method developed in-house: a systematic analysis which takes three views on securities and the financial markets – fundamental, monetary and market-technical. DJE follows sustainability criteria when selecting securities, takes into account selected sustainable development goals, avoids or reduces adverse sustainability impacts and is a signatory to the United Nations "Principles for Responsible Investment".

Signatory of:



Contact

DJE Investment S.A. +352 2692522-0 info@dje.lu www.dje.lu DJE Kapital AG +49 89 790453-0 info@dje.de www.dje.de

5 | Morningstar, Inc. All Rights Reserved. The information contained herein: (1) is proprietary to Morningstar and/or its content providers; (2) may not be copied or distributed; and (3) is not warranted to be accurate, complete or timely. Neither Morningstar nor its content providers are responsible for any damages or losses arising from any use of this information. Past performance is no guarantee of future results.

Monthly Commentary

The stock markets in Europe and North America performed well in May and were able to largely offset the losses from the previous month. The main driver behind this positive development was once again market expectations that the doves could prevail over the hawks in monetary policy. Weaker labour market data eased concerns that the US economy could overheat. In addition, US inflation fell from 3.5% to 3.4% in April, while core inflation (excluding energy and food) fell from 3.8% to 3.6% - both year-on-year. This rekindled hopes of interest rate cuts by the Fed before the end of the year, especially as the markets have firmly priced in a key interest rate cut by the European Central Bank in June. However, the rally on the stock markets began to stutter around the middle of the month. This was due, among other things, to a rise in inflation in the eurozone from 2.4% to 2.6% and a jump in the Purchasing Managers' Index for the manufacturing sector in the eurozone from 45.7 to 47.3 points. As a result, the markets revised their interest rate expectations. The bond markets reacted very differently to this. In Europe, yields on high-quality government bonds rose slightly. At 2.66%, 10-year German government bonds yielded 8 basis points higher than in the previous month. In contrast, the yield on their US counterparts fell by 18 basis points to 4.50%. Against this market backdrop, the DJE - Zins & Dividende rose by 0.60%. The vast majority of sectors on the global equity market performed positively. The strongest results came from the technology, utilities and insurance sectors. By contrast, the automotive, travel & leisure and energy sectors ended the month of May in negative territory. The fund benefited from its stock selection in the technology, financial services and industrials sectors. The technology sector benefited from the fact that various companies exceeded analysts' expectations. By contrast, the automotive, basic materials and utilities sectors, among others, performed disappointingly. The automotive sector is currently being weighed down by tough competition from Chinese e-cars on the one hand and the discussion surrounding the possible introduction of tariffs on Chinese e-car imports on the other, which China would probably respond to with tariffs of its own. Strong individual stock results came from graphics processor manufacturer Nvidia and technology group Apple (both USA) and Japanese Recruit Holding, which is active in the media, advertising, IT and temporary employment sectors, among others. By contrast, the US software providers Salesforce and Intuit and the German-American industrial gases group Linde, among others, performed disappointingly. The fund management adjusted the allocation only moderately over the course of the month and increased the weighting of the technology sector in particular, which is again driven by Al stocks, healthcare and industry. The insurance, financial institutions and consumer goods & services sectors, among others, were reduced slightly. The equity allocation fell from 48.82% to 47.46% as a result of the adjustments. On the bond side, the fund benefited in particular from highyield European corporate bonds, whose yields fell. On the other hand, the performance of US bonds was negatively impacted by the weaker US dollar. The fund's bond ratio remained virtually unchanged at 50.08% (previous month: 50.29%). At the end of the month, securities denominated in US dollars were partially hedged against the euro. The partial hedging of the Hong Kong dollar against the US dollar was also maintained.

Legal Information

This is a marketing advertisement. Please read the prospectus of the relevant fund and the key information document (PRIIPs KID) before making a final investment decision. This also contains detailed informations on opportunities and risks. These documents can be obtained free of charge in German at www.dje.de under the relevant fund. A summary of investor rights can be accessed in German free of charge in electronic form on the website at www.dje.de/summary-of-investor-rights. The Funds described in this Marketing Announcement may have been notified for distribution in different EU Member States. Investors should note that the relevant management company may decide to discontinue the arrangements it has made for the distribution of the units of your funds in accordance with Directive 2009/65/EC and Article 32a of Directive 2011/61/EU. All information published here is for your information only, is subject to change and does not constitute investment advice or any other recommendation. The sole binding basis for the acquisition of the relevant fund is the above-mentioned documents in conjunction with the associated annual report and/or the semi-annual report. The statements contained in this document reflect the current assessment of DJE Kapital AG. The opinions expressed may change at any time without prior notice. All information in this overview has been provided with due care in accordance with the state of knowledge at the time of preparation. However, no guarantee or liability can be assumed for the correctness and completeness.

Page 4 | 4 www.dje.de